https://doi.org/10.15407/ujpe69.12.919

O.A. DOBUSH, M.P. KOZLOVSKII, R.V. ROMANIK, I.V. PYLYUK

Institute for Condensed Matter Physics, Nat. Acad. of Sci. of Ukraine (1, Svientsitskii Str., Lviv 79011, Ukraine; e-mail: dobush@icmp.lviv.ua, mpk@icmp.lviv.ua, romanik@icmp.lviv.ua, piv@icmp.lviv.ua)

THERMODYNAMIC RESPONSE FUNCTIONS IN A CELL FLUID MODEL

Thermodynamic response functions, namely, the isothermal compressibility, the thermal pressure coefficient, and the thermal expansion coefficient, are calculated for a many-particle system interacting through a modified Morse potential. These calculations are based on an equation of state previously derived for a cell fluid model in the grand canonical ensemble. The calculated quantities are presented graphically as functions of the density and the effective chemical potential.

Keywords: cell model, Morse potential, thermodynamic response functions.

1. Introduction

Thermodynamic response functions play a crucial role in understanding and characterizing the behavior of physical systems. These functions describe how a system responds to changes in its state variables, providing valuable insights into its thermodynamic properties. The most widely studied thermodynamic response functions of fluids are isothermal and adiabatic compressibilities, isobaric thermal expansion, isochoric thermal pressure coefficient and heat capacities either at constant pressure or at constant volume. Thermodynamic response functions are essential tools for understanding, predicting, and controlling the behavior of physical systems. They are used in various scientific and engineering disciplines to model, design, and optimize processes and to gain insights into the fundamental principles governing thermodynamic systems. Therefore, a key area of research involves examining the thermodynamic properties of simple fluids and fluid models through theoretical approaches, computer simulations, and experimental studies, covering both subcritical and supercritical regions [1–4].

Citation: Dobush O.A., Kozlovskii M.P., Romanik R.V., Pylyuk I.V. Thermodynamic response functions in a cell fluid model. *Ukr. J. Phys.* **69**, No. 12, 919 (2024). https://doi.org/10.15407/ujpe69.12.919.

In this work we continue our study of the thermodynamic behavior of a cell fluid model, which was defined in [5,6]. This model was used with the Morse potential in studies [7,8] and with a modified Morse potential in [9,10] as potentials describing the particle interaction. In particular, the equation of state was obtained in [9] in the zero-mode approximation. This equation of state is used in the current work to calculate thermodynamic response functions, namely the isothermal compressibility, the thermal pressure coefficient, and the thermal expansion coefficient.

As the problem has been considered in the framework of the grand canonical ensemble, the initial equation of state is formulated in terms of pressure P, temperature T and the chemical potential μ , $P = P(T, \mu)$. To leverage this form of the equation of state for calculation of the response functions, the corresponding definitions should be transformed to proper derivatives with respect to temperature and chemical potential [11]. For each response function considered in this paper, we present such transformation in a dedicated subsection. On the other hand, within the approach applied here, the chemical potential can be explicitly expressed via the number particle density ρ and temperature. This gives rise to the equation of state in the form $P = P(T, \rho)$, in which case it is suitable to re-express the response functions in terms of derivatives with respect to temperature and density.

In Section 2, we present the modified Morse potential used in our work, and briefly compare it with

[©] Publisher PH "Akademperiodyka" of the NAS of Ukraine, 2024. This is an open access article under the CC BY-NC-ND license (https://creativecommons.org/licenses/by-nc-nd/4.0/)

other possible modifications. Section 3 is dedicated to the explicit expressions for the equation of state. In Section 4, the expressions for response functions are derived in terms of thermodynamic derivatives suitable for different forms of the equation of state.

2. The Interaction Potential

The potential of interaction between particles is taken in the form of a modified Morse potential

$$U(r) = \varepsilon C_H \left[A e^{-n_0(r - R_0)/\alpha} + e^{-\gamma(r - R_0)/\alpha} - 2 e^{-(r - R_0)/\alpha} \right],$$

$$(1)$$

where R_0 is the coordinate of the potential minimum, α is an effective range of interaction, γ and n_0 are parameters of the model. Other two constants C_H and A are expressed via γ and n_0 as follows:

$$C_H = \frac{n_0}{n_0 + \gamma - 2}, \quad A = \frac{2 - \gamma}{n_0},$$
 (2)

where ε is the depth of the potential well at $r = R_0$. This potential is reduced to the ordinary Morse potential [12] at $\gamma = 2$. For a more detailed discussion of such modified Morse potential, see Sections 1 and 2 in [9].

Modifications of the Morse potential have been used in other works as well. For example, in [13] a repulsive term in a form of a power of r^{-1} was added to the ordinary Morse potential, and the influence of the softness of such a term was investigated on the coordinates of the critical point. The generalized form of the Morse potential was suggested in [14]

$$U(r) = A_1 e^{-\lambda_1 r} + A_2 e^{-\lambda_2 r},$$
(3)

with application to silicon structural energies, and was also considered in [15] as the potential for Be–S and H–Na compounds.

Our modification contains an additional repulsive term, similarly to [13], as well as introduces parameter γ , which can vary as opposed to being strictly equal to 2 in the Morse potential. Including the repulsive term enables us to single out a reference system (in the reciprocal space) and apply the method of collective variables to calculating the grand partition function [16].

3. The Equation of State

3.1. Pressure as a function of the temperature and chemical potential

The equation of state obtained in [9] reads

$$Pv\beta = E_{\mu}(M,T) + M\bar{\rho}_0 + \frac{1}{2}d\bar{\rho}_0^2 - \frac{a_4}{24}\bar{\rho}_0^4. \tag{4}$$

The quantities in the left-hand side of the equation are P, the pressure; $\beta=(k_{\rm B}T)^{-1}$, the inverse temperature; $k_{\rm B}$, the Boltzmann constant; T, the temperature; v, cell volume. The quantities in the right-hand side are, in general, functions of the temperature T and the chemical potential μ . Let us present their expressions explicitly.

First, the quantity M depends linearly on the chemical potential

$$M = \frac{\tilde{\mu}}{W(0)} + g_1 - \frac{g_3}{g_4} d - \frac{1}{6} \frac{g_3^3}{g_4^2},\tag{5}$$

$$\tilde{\mu} = \mu - \mu_0 (1 + \tau),\tag{6}$$

where μ_0 is some positive constant, $\tau = (T - T_c)/T_c$ is the relative temperature, T_c is the critical temperature. We will call M the effective chemical potential.

The quantity W(0) is expressed via parameters of the potential (1) as follows:

$$W(0) = \Phi^{(r)}(0) \left[B - 1 + \chi_0 + \tau(\chi_0 + A_\gamma) \right], \tag{7}$$

 $_{
m where}$

$$B = 2\gamma^3 e^{(1-\gamma)R_0/\alpha},$$

$$A_{\gamma} = Ae^{(n_0-\gamma)R_0/\alpha} (\gamma/n_0)^3,$$

and $\Phi^{(r)}(0)$ is the Fourier transform of the repulsive part of the potential at $|\mathbf{k}| = 0$

$$\Phi^{(r)}(0) = \varepsilon C_H 8\pi e^{\gamma R_0/\alpha} \left(\frac{\alpha}{\gamma R_0}\right)^3.$$

The parameter χ_0 is used in [9] to single out a contribution, in the Fourier transform, of the potential that is treated as a reference system defined in the reciprocal space, and is selected as $\chi_0 = 0.07$ [9].

The coefficients g_n are given by the formulas:

$$g_{0} = \ln T_{0}, \quad g_{1} = T_{1}/T_{0}, \quad g_{2} = T_{2}/T_{0} - g_{1}^{2},$$

$$g_{3} = T_{3}/T_{0} - g_{1}^{3} - 3g_{1}g_{2},$$

$$g_{4} = T_{4}/T_{0} - g_{1}^{4} - 6g_{1}^{2}g_{2} - 4g_{1}g_{3} - 3g_{2}^{2},$$

$$a_{4} = -g_{4},$$

$$(8)$$

where $T_n(p, \alpha^*)$ are the following special functions:

$$T_n(p,\alpha^*) = \sum_{m=0}^{\infty} \frac{(\alpha^*)^m}{m!} m^n e^{-pm^2}.$$
 (9)

Here, $\alpha^* = ve^{\beta_c \mu_0}$, and the parameter p has the form

$$p = \frac{\beta_c}{2} \Phi^{(r)}(0) [\chi_0 + A_\gamma]. \tag{10}$$

The quantity β_c denotes the critical value of the inverse temperature. In [9] it was found that

$$\varepsilon \beta_c = 0.200, \quad \frac{k_{\rm B} T_c}{\varepsilon} = 4.995.$$

We also use the reduced temperature defined as $T^* = k_{\rm B}T/\varepsilon$, and, thus, its critical value $T_c^* = 4.995$.

Since p is independent of the temperature, the coefficients g_n are also independent of temperature. The numerical values for other coefficients used in this paper are the same as those in [9, Eqs. (5), (23), and (24)]:

$$\chi_0 = 0.07, \quad \gamma = 1.65,
n_0 = 1.521, \quad R_0/\alpha = 2.9544,
\alpha^* = 5.0 \quad p = 1.0.$$
(11)

The quantity d entering equations (4) and (5) is a function of the temperature

$$d = g_2 - \frac{1}{2} \frac{g_3^2}{g_4} - \frac{1}{\beta W(0)}. (12)$$

The condition d=0 defines the critical temperature [9]

$$k_{\rm B}T_c = \left(g_2 - \frac{1}{2}\frac{g_3^2}{g_4}\right)(B - 1 + \chi_0)\Phi^{(r)}(0).$$
 (13)

The function $E_{\mu}(M,T)$ from the equation (4) is provided by

$$E_{\mu}(M,T) = -\frac{\ln(2\pi\beta W(0))}{2N_{v}} + g_{0} - \frac{\beta W(0)}{2} \left(\frac{\tilde{\mu}}{W(0)}\right)^{2} - \frac{g_{3}}{g_{4}}M - \frac{g_{3}^{2}}{2g_{4}^{2}}d - \frac{1}{24}\frac{g_{3}^{4}}{g_{4}^{3}}.$$
(14)

Here the quantity N_v defines the number of cubic cells in volume V for the initial model. In the thermodynamic limit, $N_v \to \infty$, and thus, the first term can be neglected. The term $\tilde{\mu}/W(0)$ can be expressed in

ISSN 2071-0194. Ukr. J. Phys. 2024. Vol. 69, No. 12

terms of M using (5). The temperature and the inverse temperature can always be expressed in terms of the reduced temperature and a corresponding critical value:

$$T = T_c(1+\tau), \quad \beta = \beta_c(1+\tau)^{-1}.$$

The quantity $\bar{\rho}_0$ is a solution to the following cubic equation:

$$M + d\bar{\rho}_0 - \frac{a_4}{6}\,\bar{\rho}_0^3 = 0. \tag{15}$$

For any $\tau > 0$, the latter equation has one real root

$$\bar{\rho}_0 = \left(-\frac{3M}{g_4} + \sqrt{Q_t}\right)^{1/3} - \left(\frac{3M}{g_4} + \sqrt{Q_t}\right)^{1/3},\tag{16}$$

where

$$Q_t = \left(\frac{2d}{g_4}\right)^3 + \left(-\frac{3M}{g_4}\right)^2, \quad g_4 < 0.$$
 (17)

Thus, $\bar{\rho}_0$ is a function of the temperature and the chemical potential.

Let us introduce the reduced pressure

$$P^* \equiv \frac{Pv}{\varepsilon}.\tag{18}$$

Considering the equation of state (4), P^* is explicitly written as

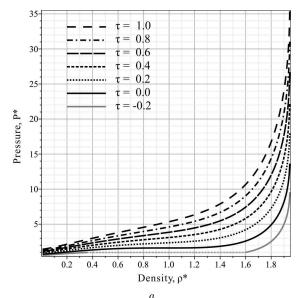
$$P^* = (1+\tau)T_c^* \left[E_{\mu}(M,T) + M\bar{\rho}_0 + \frac{1}{2} d\bar{\rho}_0^2 - \frac{a_4}{24} \bar{\rho}_0^4 \right].$$
 (19)

This equation can be easily represented graphically. Figure 1 illustrates the relationship between the reduced pressure P^* and the effective chemical potential M for various values of the relative temperature τ , at and above the critical temperature. At the critical point $M=0, \tau=0, P_c^*=1.606$.

3.2. Pressure as a function of the temperature and density

In this work, by density, we mean the particle number density $\rho = \langle N \rangle / V$. In the framework of the grand canonical ensemble the average number of particles $\langle N \rangle$ is found by

$$\langle N \rangle = \left(\frac{\partial \ln \Xi}{\partial \beta \mu} \right)_{T,V} = V \left(\frac{\partial P}{\partial \mu} \right)_{T,V}$$



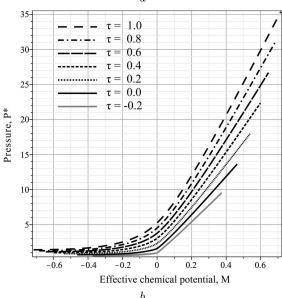


Fig. 1. Isotherms of the reduced pressure P^* as a function (a) of the density ρ^* , and (b) of the effective chemical potential M at $T \geq T_c$ represented by black lines. Thick grey lines on both figures correspond to isotherms of pressure at $T < T_c$ based on the results taken from [9]

From this equation it follows

$$\begin{split} \frac{\langle N \rangle}{V} &= \frac{\langle N \rangle}{v N_v} = \left(\frac{\partial P}{\partial \mu}\right)_{T,V} \\ \text{and, thus,} \\ \rho^* &\equiv \frac{\langle N \rangle}{V} v = v \left(\frac{\partial P}{\partial \mu}\right)_{T,V} = \left(\frac{\partial (Pv\beta)}{\partial (\beta\mu)}\right)_{T,V}. \end{split} \tag{20}$$

The quantity ρ^* , on the one hand, is the reduced particle number density, which is the notation commonly used in the literature on simple fluids [17]. In the context of the cell model, on the other hand, it is the average number of particles per cell ¹. Taking explicit derivatives, we arrive at

$$\rho^* = \rho_c^* - M + \frac{\bar{\rho}_0}{\beta W(0)}. (21)$$

The quantity ρ_c^* in the equation (21) is the critical density [9]

$$\rho_c^* = g_1 - \frac{g_3}{g_4} \left(g_2 - \frac{1}{2} \frac{g_3^2}{g_4} \right) - \frac{1}{6} \frac{g_3^3}{g_4^2} =$$

$$= g_1 - \frac{g_2 g_3}{g_4} + \frac{g_3^3}{3g_4^2}.$$
(22)

Its numerical value for parameters (11) is

$$\rho_c^* = 0.978.$$

Equations (21) and (4) jointly define a parametric relationship between pressure and density, with M serving as the parameter. Figure 1 shows the dependence of the reduced pressure P^* on the density ρ^* for various values of the reduced temperature τ , at and above the critical temperature.

This dependence can also be expressed explicitly. To achieve this, we combine the equations (21) and (15) to express the effective chemical potential M as a function of the density and temperature:

$$\bar{M} = \frac{\rho_n}{\beta W(0)} - (\rho^* - \rho_c^*),$$
 (23)

where

$$\rho_n = -2 \left(\frac{g_3^2 - 2g_2 g_4}{g_4^2} \right)^{1/2} \cos\left(\frac{\alpha_n}{3} + \frac{\pi}{3}\right),$$

$$\alpha_n = \arccos\left[\left(-\frac{9g_4^4}{(2g_2 g_4 - g_3^2)^3} \right)^{1/2} (\rho_c^* - \rho^*) \right].$$
(24)

The notation \bar{M} represents the effective chemical potential as a function of the temperature and density ρ^* , while M represents the effective chemical potential as a function of the temperature and chemical potential μ .

¹ In our previous works, we denoted the reduced number density by \bar{n} . In the current work, we switch to more common notation ρ^* .

At $T > T_c$, the equation of state of a cell fluid model in terms of the density and the temperature has the following form:

$$Pv\beta = E_{\rho}(\rho^*, T) + \bar{M}\rho_n + \frac{d}{2}\rho_n^2 - \frac{a_4}{24}\rho_n^4.$$
 (25)

The quantity $E_{\rho}(\rho^*, T)$ in (25) is the same as function $E_{\mu}(M, T)$ (14) rewritten in terms of density and temperature with regard for the expression (23)

$$E_{\rho}(\rho^*, T) = -\frac{\ln(2\pi\beta W(0))}{2N_v} + g_0 - \frac{\beta W(0)}{2} \left(\bar{M} - g_1 + \frac{g_3}{g_4}d + \frac{g_3^3}{6g_4^2}\right)^2 - \frac{g_3}{g_4}\bar{M} - \frac{g_3^2}{2g_4^2}d - \frac{1}{24}\frac{g_3^4}{g_4^3}.$$
 (26)

For the reduced pressure, we write

$$P^* = (1+\tau)T_c^* \left[E_\rho(\rho^*, T) + \frac{d}{2}\rho_n^2 - \frac{a_4}{24}\rho_n^4 \right].$$
 (27)

The equations of state (4) and (25) are derived in the zero-mode approximation of the ρ^4 -model, which imposes limits on their applicability. Specifically, in terms of density, the equations are applicable for $\rho_{\min}^* \leq \rho^* < \rho_{\max}^*$, where ρ_{\min}^* and ρ_{\max}^* are determined by the parameters α^* and p. For parameters given in (11), these values were estimated in [9] as $\rho_{\min}^* = 0.009$ and $\rho_{\max}^* = 1.946$.

Figure 1 shows the isotherms for the pressure P^* as a function of the density ρ^* (see Fig. 1, a) and the effective chemical potential M (see Fig. 1, b).

Thus, in this Section, we presented two forms of the equation of state. The first one expresses the pressure as a function of the temperature and chemical potential, $P = P(T, \mu)$, and is represented by equivalent Eqs. (4) and (19). The second one expresses the pressure as a function of the temperature and density, $P = P(T, \rho^*)$, and is represented by equivalent Eqs. (25) and (27). These equations, together with the explicit dependence of the density on the temperature and chemical potential, $\rho^* = \rho^*(T, \mu)$, Eq. (21), are the basis for the calculation of the thermodynamic response functions in the next Section 4.

ISSN 2071-0194. Ukr. J. Phys. 2024. Vol. 69, No. 12

4. Thermodynamic Response Functions

4.1. Isothermal compressibility

The isothermal compressibility is defined by

$$\kappa_T = -\frac{1}{V} \left(\frac{\partial V}{\partial P} \right)_{TN}. \tag{28}$$

Let us perform some transformations to rewrite κ_T into a form that is more suitable for the equation of state $P = P(T, \mu)$, see (4) and (19):

$$\kappa_T = \frac{1}{\rho} \left(\frac{\partial \rho}{\partial P} \right)_{T,N} = \frac{1}{\rho} \frac{(\partial \rho/\partial \mu)_T}{(\partial P/\partial \mu)_T}.$$

We have omitted the condition of constant N in the last line of the above equation, since we have explicit dependencies on the temperature and chemical potential for both pressure $P=P(T,\mu)$, Eq. (4), and density $\rho=\rho(T,\mu)$, Eq. (21). Applying the Gibbs-Duhem equation

$$Nd\mu = -SdT + VdP, (29)$$

at T = const one has

 $dP = \rho d\mu$,

$$\rho = \left(\frac{\partial P}{\partial \mu}\right)_{T}.$$
(30)

Substituting this into the last expression for κ_T , one

$$\kappa_T = \frac{1}{\rho^2} \left(\frac{\partial \rho}{\partial \mu} \right)_T. \tag{31}$$

Finally, from (30) it follows that

$$\left(\frac{\partial \rho}{\partial \mu}\right)_T = \left(\frac{\partial^2 P}{\partial \mu^2}\right)_T,\tag{32}$$

and ultimately we arrive at the very useful expression for the isothermal compressibility ${f x}$

$$\kappa_T = \frac{1}{\rho^2} \left(\frac{\partial^2 P}{\partial \mu^2} \right)_T. \tag{33}$$

Let us introduce the reduced isothermal compressibility

$$\kappa_T^* \equiv \frac{\varepsilon \kappa_T}{v}.\tag{34}$$

The quantity κ_T^* is dimensionless and is of order unity, except at the critical point itself, where it is divergent. It is expressed in terms of the reduced quantities P^* and ρ^* as follows:

$$\kappa_T^* = \frac{\varepsilon}{\rho^{*2}} \left(\frac{\partial \rho^*}{\partial \mu} \right)_T, \tag{35}$$

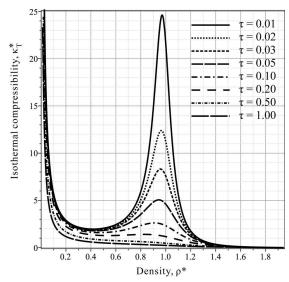


Fig. 2. The reduced isothermal compressibility κ_T^* as a function of the density ρ^* at different values of reduced temperature $\tau > 0$ $(T > T_c)$

$$\kappa_T^* = \frac{\varepsilon^2}{\rho^{*2}} \left(\frac{\partial^2 P^*}{\partial \mu^2} \right)_T. \tag{36}$$

Now, either Eq. (19) or Eq. (21) can be used to explicitly calculate κ_T^* , with the result expressed as a function of the temperature and chemical potential. In Appendix A, we provide the derivation of the explicit expression for the isothermal compressibility based on (35).

If it is preferable to use the equation of state in the form $P = P(T, \rho^*)$, see (25) and (27), then the most suitable expressions for the isothermal compressibility are

$$\kappa_T = \frac{1}{\rho^*} \left(\frac{\partial P}{\partial \rho^*} \right)_T^{-1},\tag{37}$$

and
$$\kappa_T^* = \frac{1}{\rho^*} \left(\frac{\partial P^*}{\partial \rho^*} \right)_T^{-1}.$$
(38)

Figure 2 illustrates the dependence of the compressibility κ_T^* on the density ρ^* for various values of temperature above the critical one. The dependence of κ_T^* on the effective chemical potential M is displayed in Fig. 3.

4.2. Thermal pressure coefficient

The thermal pressure coefficient is defined by

$$\beta_V = \left(\frac{\partial P}{\partial T}\right)_{V,N}.\tag{39}$$

We rewrite β_V in a form that is suitable for the equation of state $P = P(T, \mu)$, see (4) and (19),

$$\beta_V = \left(\frac{\partial P}{\partial T}\right)_{\mu} + \left(\frac{\partial P}{\partial \mu}\right)_{T} \left(\frac{\partial \mu}{\partial T}\right)_{V,N}.$$
 (40)

Applying the cyclic relation

$$\left(\frac{\partial \mu}{\partial T}\right)_{V,N} \left(\frac{\partial T}{\partial V}\right)_{\mu,N} \left(\frac{\partial V}{\partial \mu}\right)_{T,N} = -1,$$

we obtain

$$\begin{split} &\left(\frac{\partial \mu}{\partial T}\right)_{V,N} = -\left(\frac{\partial V}{\partial T}\right)_{\mu,N} \left(\frac{\partial V}{\partial \mu}\right)_{T,N}^{-1} = \\ &= -\left(\frac{\partial \rho^*}{\partial T}\right)_{\mu} \left(\frac{\partial \rho^*}{\partial \mu}\right)_{T}^{-1}. \end{split}$$

Substituting this result into the formula for β_V , we arrive at the final expression for the thermal pressure coefficient

$$\beta_V = \left(\frac{\partial P}{\partial T}\right)_{\mu} - \left(\frac{\partial P}{\partial \mu}\right)_T \left(\frac{\partial \rho^*}{\partial T}\right)_{\mu} \left(\frac{\partial \rho^*}{\partial \mu}\right)_T^{-1},\tag{41}$$

which ² is easily calculated based on Eqs. (4) and (21). It is also worth noting that the first contribution to β_V is essentially the entropy per volume, $S/V = (\partial P/\partial T)_{\mu}$.

We introduce the reduced thermal pressure coefficient by

$$\beta_V^* = \frac{v}{k_{\rm B}} \beta_V. \tag{42}$$

It is expressed in terms of reduced quantities as follows:

$$\beta_V^* = \frac{1}{T_c^*} \left[\left(\frac{\partial P^*}{\partial \tau} \right)_{\mu} - \left(\frac{\partial P^*}{\partial \mu} \right)_{T} \left(\frac{\partial \rho^*}{\partial \tau} \right)_{\mu} \left(\frac{\partial \rho^*}{\partial \mu} \right)_{T}^{-1} \right]. (43)$$

If it is preferable to use the equation of state in the form $P = P(T, \rho^*)$, see (25) and (27), then the most suitable expressions for the thermal pressure coefficient follow immediately from the definition (39)

$$\beta_V = \left(\frac{\partial P}{\partial T}\right)_0 \tag{44}$$

and
$$\beta_V^* = \frac{1}{T_c^*} \left(\frac{\partial P^*}{\partial \tau} \right)_{\rho}. \tag{45}$$

² Compare this equation for β_V with Eq. (17) from [11]

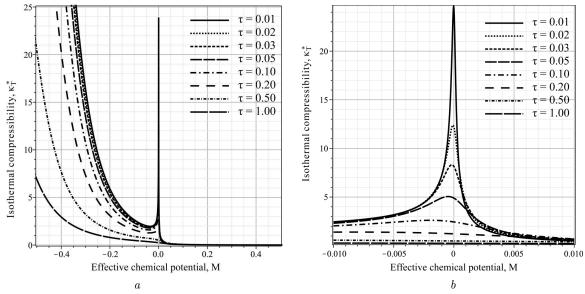


Fig. 3. The reduced isothermal compressibility κ_T^* as a function of the effective chemical potential M for different temperatures $\tau = (T - T_c)/T_c$ at $T > T_c$. The two figures differ in the scale of M. Part (a) covers a wider range of M. Part (b) focuses on a range of M around its critical value 0

Explicit calculation for β_V^* is presented in Appendix A.

Figure 4 shows the dependence of the pressure coefficient β_V^* on the density ρ^* for various values of the temperature above the critical one. It is worth to note that the temperature dependence is very weak in this case, and multiple isotherms collapse onto the same line and are indistinguishable on the scale of the figure. This is not a surprised behavior, as similar one is observed for the thermal pressure coefficient of the Lennard-Jones fluid [2] as well. The dependence of β_V^* on the effective chemical potential M is displayed in Fig. 5. The dependence of β_V^* on the relative temperature τ is displayed in Fig. 6 for a few values of the density.

4.3. Thermal expansion coefficient

The thermal expansion coefficient is defined by

$$\alpha_P = \frac{1}{V} \left(\frac{\partial V}{\partial T} \right)_{P,N}. \tag{46}$$

We rewrite α_P into a form suitable for the equation of state $P = P(T, \mu)$, see (4) and (19)

$$\alpha_P = -\frac{1}{\rho} \left(\frac{\partial \rho}{\partial T} \right)_{P,N},\tag{47}$$

ISSN 2071-0194. Ukr. J. Phys. 2024. Vol. 69, No. 12

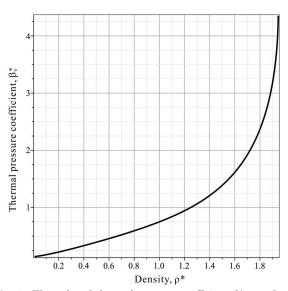


Fig. 4. The reduced thermal pressure coefficient β_V^* as a function of the density ρ^* at different values of relative temperature $\tau > 0$ $(T > T_c)$. Multiple isotherms collapsing onto the same line, making them indistinguishable at the scale of the figure

$$\alpha_{P} = -\frac{1}{\rho} \left(\frac{\partial \rho}{\partial T} \right)_{\mu} - \frac{1}{\rho} \left(\frac{\partial \rho}{\partial \mu} \right)_{T} \left(\frac{\partial \mu}{\partial T} \right)_{P,N}. \tag{48}$$

Applying the cyclic relation

$$\left(\frac{\partial \mu}{\partial T}\right)_{P,N} \left(\frac{\partial T}{\partial P}\right)_{\mu,N} \left(\frac{\partial P}{\partial \mu}\right)_{T,N} = -1,$$

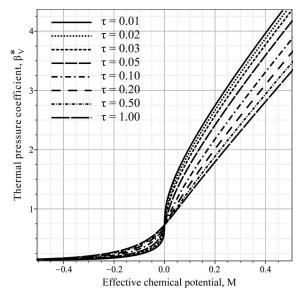


Fig. 5. The reduced thermal pressure coefficient β_V^* as a function of the effective chemical potential M at different values of relative temperature $\tau > 0$ $(T > T_c)$

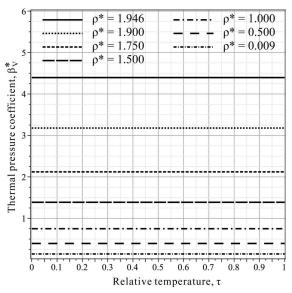


Fig. 6. The reduced thermal pressure coefficient β_V^* as a function of the relative temperature τ at different values of the density ρ^*

we get

$$\left(\frac{\partial \mu}{\partial T}\right)_{\!\!P,N} = -\left(\frac{\partial P}{\partial T}\right)_{\!\!\mu} \! \left(\frac{\partial P}{\partial \mu}\right)_{\!\!T}^{-1}.$$

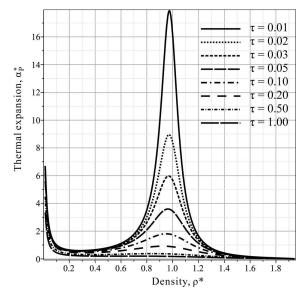


Fig. 7. The reduced thermal expansion coefficient α_P^* as a function of the density ρ^* at different values of relative temperature $\tau > 0$ $(T > T_c)$

Substituting the result into the expression for α_P , we arrive at the final formula for the thermal expansion coefficient

$$\alpha_P = -\frac{1}{\rho} \left(\frac{\partial \rho}{\partial T} \right)_{\mu} + \frac{1}{\rho} \left(\frac{\partial \rho}{\partial \mu} \right)_{T} \left(\frac{\partial P}{\partial T} \right)_{\mu} \left(\frac{\partial P}{\partial \mu} \right)_{T}^{-1}, \tag{49}$$

which 3 is readily calculated based on Eqs. (4) and (21).

We introduce the reduced thermal expansion coefficient by

$$\alpha_P^* = \frac{\varepsilon}{k_{\rm B}} \alpha_P. \tag{50}$$

It is expressed in terms of reduced quantities as follows:

$$\alpha_P^* = \frac{1}{T_c^* \rho^*} \left[-\left(\frac{\partial \rho^*}{\partial \tau}\right)_{\mu} + \left(\frac{\partial \rho^*}{\partial \mu}\right)_{T} \left(\frac{\partial P^*}{\partial \tau}\right)_{\mu} \left(\frac{\partial P^*}{\partial \mu}\right)_{T}^{-1} \right]. \tag{51}$$

If it is preferable to use the equation of state in the form $P = P(T, \rho^*)$, see (25) and (27), then we need

³ Compare this equation for α_P with Eqs.(57)-(58) from [11].

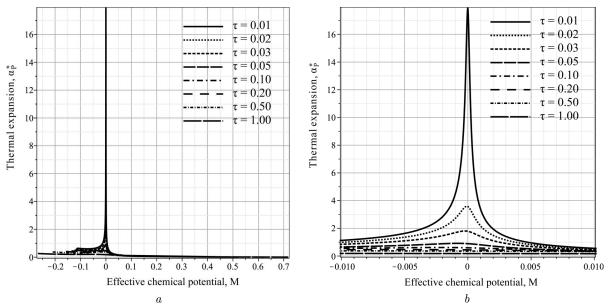


Fig. 8. The reduced thermal expansion coefficient α_p^* as a function of the effective chemical potential M for different temperatures $\tau = (T - T_c)/T_c$ at $T > T_c$. The two figures differ on the scale of M. Part (a) covers a wider range of M. Part (b) focuses on a range of M around its critical value 0

to rewrite the definition for α_P accordingly. We start with (47) and apply the cyclic relation

$$\left(\frac{\partial \rho}{\partial T}\right)_{P} = -\left(\frac{\partial P}{\partial T}\right)_{\rho} \left(\frac{\partial P}{\partial \rho}\right)_{T}^{-1} \tag{52}$$

to get, for α_P ,

$$\alpha_P = \frac{1}{\rho} \left(\frac{\partial P}{\partial T} \right)_{\rho} \left(\frac{\partial P}{\partial \rho} \right)_{T}^{-1}, \tag{53}$$

or, for α_P^* ,

$$\alpha_P^* = \frac{1}{\rho^* T_c^*} \left(\frac{\partial P^*}{\partial \tau} \right)_o \left(\frac{\partial P^*}{\partial \rho^*} \right)_T^{-1}. \tag{54}$$

Figure 7 shows the dependence of the reduced thermal expansion coefficient α_P^* on the density ρ^* for various values of the temperature above the critical one. The dependence of α_P^* on the effective chemical potential M is displayed in Fig. 8.

4.4. Relation between response functions

The following thermodynamic identity holds between the calculated response functions:

$$\frac{\alpha_P}{\kappa_T \beta_V} = \frac{\alpha_P^*}{\kappa_T^* \beta_V^*} = 1,\tag{55}$$

ISSN 2071-0194. Ukr. J. Phys. 2024. Vol. 69, No. 12

which is easily derived from the cyclic relation between P, V and T. In our case, this equality is exactly reproduced by substituting explicit expressions for κ_T , α_P , and β_V obtained from the equation of state (4) (or (25)).

5. Conclusions

Thermodynamic response functions, namely the isothermal compressibility, the thermal pressure coefficient, and the thermal expansion coefficient, are calculated for a many-particle system interacting through a modified Morse potential. The starting point for these calculations are the equation of state obtained for the cell fluid model within the framework of the grand canonical ensemble in our previous work [9]. The dependencies of the calculated response functions on the density and the effective chemical potential are illustrated graphically. The thermodynamic identity (55) among these quantities is verified to confirm the self-consistency of the performed calculations.

This work was supported by the National Research Foundation of Ukraine under the project No. 2023.03/0201.

APPENDIX A.

Explicit Expressions for Derivatives

This Appendix contains two examples of explicit derivation of response functions.

First, we provide an explicit example of differentiating the equation of state, namely (27), by deriving the expression for the thermal pressure coefficient β_V^* from (45). For the quantity \bar{M} from Eq. (23) one has

$$\left(\frac{\partial \bar{M}}{\partial \tau}\right)_{\rho^*} = \frac{k_{\rm B} T_c \rho_n}{W(0)} \frac{1 - \omega_0}{1 + \tau \omega_0},\tag{A.1}$$

where

$$\omega_0 = \frac{\chi_0 + A_\gamma}{B - 1 + \chi_0}.$$

For d from (12) one has

$$\frac{\partial d}{\partial \tau} = -\frac{k_{\rm B} T_c}{W(0)} \frac{1 - \omega_0}{1 + \tau \omega_0}.$$
 (A.2)

While calculating both derivatives, we take into account

$$\frac{\partial}{\partial \tau} \left[\beta W(0) \right] = -\frac{\beta_c \Phi^{(r)}(0)}{(1+\tau)^2} (B - 1 - A_\gamma). \tag{A.3}$$

The derivative of the quantity E_{ρ} from (26) with respect to temperature τ is

$$\begin{split} \frac{\partial E_{\rho}}{\partial \tau} &= -\frac{1}{2} \left(\bar{M} - g_1 + \frac{g_3}{g_4} d + \frac{g_3^3}{6g_4^2} \right)^2 \frac{\partial \beta W(0)}{\partial \tau} - \\ &- \beta W(0) \left(\bar{M} - g_1 + \frac{g_3}{g_4} d + \frac{g_3^3}{6g_4^2} \right) \times \\ &\times \left(\frac{\partial \bar{M}}{\partial \tau} + \frac{g_3}{g_4} \frac{\partial d}{\partial \tau} \right) - \frac{g_3}{g_4} \frac{\partial \bar{M}}{\partial \tau} - \frac{g_3^2}{2g_4^2} \frac{\partial d}{\partial \tau}. \end{split} \tag{A.4}$$

Collecting these all formulas together, we can explicitly calculate β_V^* from (45)

$$\beta_V^* = E_\rho(\rho^*, T) + \bar{M}\rho_n + \frac{d}{2}\rho_n^2 - \frac{a_4}{24}\rho_n^4 +$$

$$+ (1+\tau)\left(\frac{\partial E_\rho}{\partial \tau} + \frac{\partial \bar{M}}{\partial \tau}\rho_n + \frac{\rho_n^2}{2}\frac{\partial d}{\partial \tau}\right). \tag{A.5}$$

Substituting the expressions for derivatives and grouping similar terms, one finally arrives at

$$\beta_V^* = E_\rho(\rho^*, T) + \bar{M}\rho_n + \frac{d}{2}\rho_n^2 - \frac{a_4}{24}\rho_n^4 +$$

$$+ \left\{ \frac{\beta}{2} \Phi^{(r)}(0)[B - 1 - A_\gamma] G_M^2 + \right.$$

$$+ \frac{1}{\beta W(0)} \frac{1 - \omega_0}{1 + \tau \omega_0} \left[\frac{g_3^2}{2g_4^2} + \frac{\rho_n^2}{2} - \frac{g_3}{g_4} \rho_n + \right.$$

$$+ \beta W(0) G_M \left(\frac{g_3}{g_4} - \rho_n \right) \right] \right\},$$
(A.6)

where we introduced notation

$$G_M = \bar{M} - g_1 + \frac{g_3}{g_4}d + \frac{1}{6}\frac{g_3^3}{g_4^2}.$$

Second, we derive the explicit expression for the isothermal compressibility κ_T^* using (36), taking the density ρ^* from (21). For the effective chemical potential M from (5) one has

$$\left(\frac{\partial M}{\partial \mu}\right)_T = \frac{1}{W(0)}.\tag{A.7}$$

For the quantity $\bar{\rho}_0$ from (16) one has

$$\left(\frac{\partial \bar{\rho}_0}{\partial \mu}\right)_T = \frac{1}{g_4 W(0)\sqrt{Q_t}} \left[\bar{\rho}_0 - 2\left(-\frac{3M}{g_4} + \sqrt{Q_t}\right)^{\frac{1}{3}}\right]. \tag{A.8}$$

Using these two formulas we obtain the isothermal compressibility in explicit form

$$\kappa_T^* = \frac{\epsilon}{\rho^{*2}W(0)} \left\{ -1 + \frac{Q_t^{-1/2}}{\beta W(0)g_4} \times \left[\bar{\rho}_0 - 2\left(-\frac{3M}{g_4} + \sqrt{Q_t} \right)^{\frac{1}{3}} \right] \right\}. \tag{A.9}$$

- D.C. Johnston. Advances in Thermodynamics of the van der Waals Fluid (Morgan & Claypool Publishers, 2014).
- T.M. Yigzawe, R.J. Sadus. Intermolecular interactions and the thermodynamic properties of supercritical fluids. J. Chem. Phys. 138, 194502 (2013).
- I Velasco, C. Rivas, J.F. Martinez-Lopez, S.T. Blanco, S. Otin, M. Artal. Accurate values of some thermodynamic properties for carbon dioxide, ethane, propane, and some binary mixtures. J. Phys. Chem. B 115, 8216 (2011).
- L.A. Bulavin, Y.G. Rudnikov, A.V. Chalyi. Contributions to the isothermal compressibility coefficient of water near the temperature of 42 °C. AIP Advances 14, 085213 (2024).
- Y. Kozitsky, M. Kozlovskii, O. Dobush. Phase Transitions in a Continuum Curie-Weiss System: A Quantitative Analysis. In: Modern Problems of Molecular Physics. Edited by L.A. Bulavin, A.V. Chalyi (Springer, 2018).
- Y. Kozitsky, M. Kozlovskii, O. Dobush. A phase transition in a Curie-Weiss system with binary interactions. *Condens. Matter. Phys.* 23, 23502 (2020).
- I. Pylyuk, M. Kozlovskii, O. Dobush, M. Dufanets. Morse fluids in the immediate vicinity of the critical point: Calculation of thermodynamic coefficients. J. Mol. Liq. 385, 122322 (2023).
- I. Pylyuk, M. Kozlovskii, O. Dobush. Analytic calculation of the critical temperature and estimation of the critical region size for a fluid model. *Ukr. J. Phys.* 68, 601 (2023).
- M. Kozlovskii, O. Dobush. Phase behavior of a cell fluid model with modified Morse potential. Ukr. J. Phys. 65, 428 (2020).
- I. Pylyuk, O. Dobush. Equation of state of a cell fluid model with allowance for Gaussian fluctuations of the order parameter. Ukr. J. Phys. 65, 1080 (2020).
- 11. P. Ströker, K. Meier. Classical statistical mechanics in the grand canonical ensemble. *Phys. Rev. E* **104**, 014117 (2021).
- P. M. Morse. Diatomic molecules according to the wave mechanics. II. Vibrational levels. Phys. Rev. 34, 57 (1929).

- A. Martinez-Valencia, M. Gonzalez-Melchor, P. Orea, J. Lopez-Lemus. LiquidmiSvapour interface varying the softness and range of the interaction potential. *Molecular Simulation* 39, 64 (2013).
- R. Biswas, D.R. Hamann. Interatomic potentials for silicon structural energies. Phys. Rev. Lett. 55, 2001 (1985).
- T.-C. Lim. Approximate relationships between the generalized Morse and the extended-Rydberg potential energy functions. Acta Chim. Slov. 52, 149 (2005).
- M. Kozlovskii, O. Dobush. Representation of the grand partition function of the cell model: The state equation in the mean-field approximation. J. Mol. Liq. 215, 58 (2016).
- J. Hansen, I. McDonald. Theory of Simple Liquids: with Applications to Soft Matter. 4th Edition (Academic Press, 2013) [ISBN: 9780123870339].

Received 16.09.24

О.А. Добуш, М.П. Козловський, Р.В. Романік, І.В. Пилюк

ТЕРМОДИНАМІЧНІ ФУНКЦІЇ ВІДГУКУ КОМІРКОВОЇ МОДЕЛІ ПЛИНУ

В роботі проведено розрахунки термодинамічних функцій відгуку — ізотермічної стисливості, термічного коефіцієнта тиску та термічного коефіцієнта розширення — для системи частинок, які взаємодіють через модифікований потенціал Морзе. Ці розрахунки проводились виходячи з рівняння стану, отриманого в попередній роботі для коміркової моделі плину в формалізмі великого канонічного ансамблю. Залежності отриманих величин від густини і ефективного хімічного потенціалу представлено графічно.

Knouosi cnosa: коміркова модель, потенціал Морзе, термодинамічні функції відгуку.